Jumping Puzzles

I will not include full walkthroughs for jumping puzzles because there are existing, thorough videos available easily on youtube. What is here is the starting location for each jumping puzzle, and the link to an extremely useful guide for jumping puzzles that I have used to gather most of this information.

Antre of Adjournment	2	Grendich Gamble	22
Troll's End	3	Griffonrook Run	23
Urmaug's Secret	4	King Jalis's Refuge	24
Weydant's Revenge	5	Loreclaw Expanse	25
Behem Gauntlet	6	Obsidian Sanctum	26
Branded Mine	7	Pig Iron Quarry	27
Wall Breach Blitz	8	Professor Portmatt's Lab	28
Buried Archives	9	Scavenger's Chasm	29
Chaos Crystal Cavern	10	Only Zuhl	30
The Collapsed Observatory	11	Shaman's Rookery	31
Craze's Folly	12	Shattered Ice Ruins	32
Tribulation Caverns (begins with Tribulation Rift Scaffolding)	13	Skipping Stones	33
Crimson Plateau	14	Spekk's Laboratory	34
Dark Reverie (beginning with Morgan's Leap)	15	Spelunker's Delve	35
Demongrub Pits	16	Swashbuckler's Cove	36
Emerald/Garnet/Sappire Sanctum	17	Hidden Garden	37
Fawcett's Bounty (includes Fawcett's Revenge)	18	Coddler's Cove	38
Hexfoundry Unhinged	19	Under New Management	39
Goemm's Lab	20	Vizier's Tower	40
Conundrum Cubed	21	Not So Secret	41

Source: http://dulfy.net/2012/09/16/gw2-jumping-puzzles-guides-guild-wars-2/

Antre of Adjournment

In Malchor's Leap, reached via Valley of Lyss Waypoint.





Troll's End

A thief's guide to GUILDWARS

In Lion's Arch, reached via Gate Hub Plaza Waypoint.





Urmaug's Secret

A Thief's Guide to GUILDWARS

In Lion's Arch, reached via Lion's Shadow Inn Waypoint.





Weydant's Revenge

A Thief's Guide to GUILDWARS

In Lion's Arch, reached via Farshore Waypoint.





Behem Gauntlet

In Blazeridge Steppes, reached via Behem Waypoint.

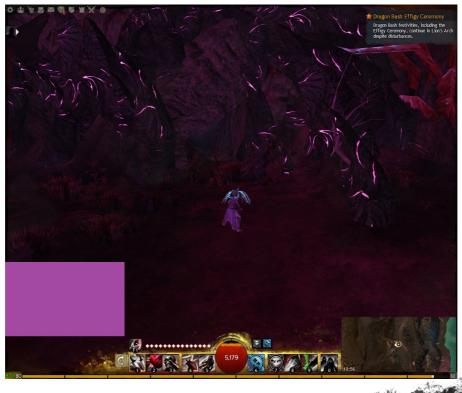




Branded Mine

In Fields of Ruin, reached via Helliot Mine Waypoint.





Wall Breach Blitz Gauntlet

In Diessa Plateau, reached via Breached Wall Waypoint.



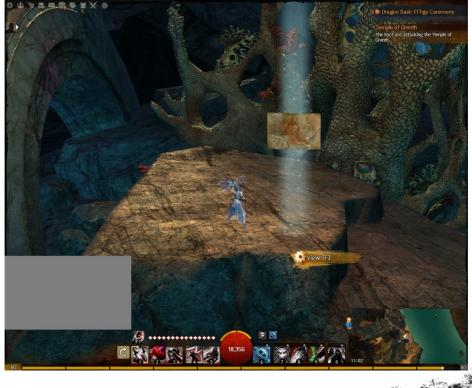


Buried Archives

A Thief's Guide to GUILDWARS

In Cursed Shore, reached via Shipwreck Rock Waypoint.





Chaos Crystal Cavern

In Iron Marches, reached via Old Piken Ruins Waypoint.

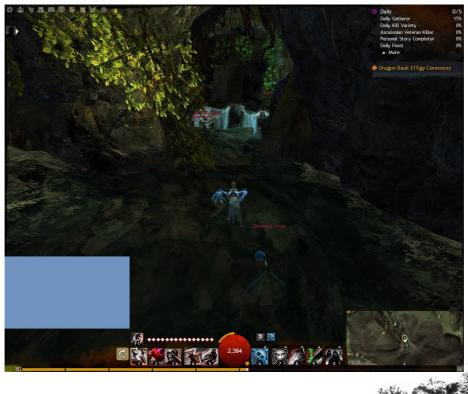




The Collapsed Observatory

In Kessex Hills, reached via Cereboth Waypoint.



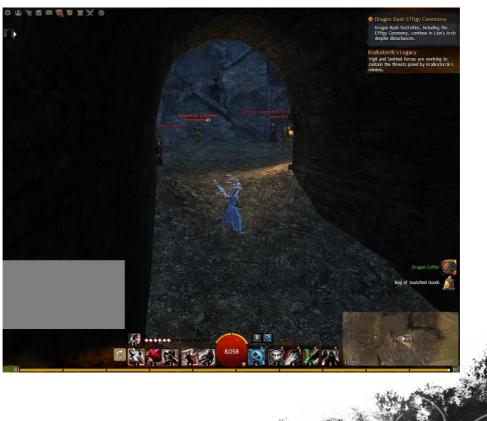


A Thief's Guide to GUILDWARS Waypoint.

Craze's Folly

In Blazeridge Steppes, reached via Terra Carorunda Waypoint.





A Thier's Guide to

Tribulation Caverns (begins with Tribulation Rift Scaffolding)

In Dredgehaumt Cliff

In Dredgehaunt Cliffs, reached via Tribulation Waypoint.





Crimson Plateau

In Diessa Plateau, reached via Redreave Mill Waypoint.







Dark Reverie (begins with Morgan's Leap)

In Caledon Forest, reached via Spiral Waypoint.





Demongrub Pits

In Queensdale, reached via Godslost Waypoint.





Emerald/Garnet/Sappire Sanctum

In WvW Boderlands, reached via Citadel Waypoint.

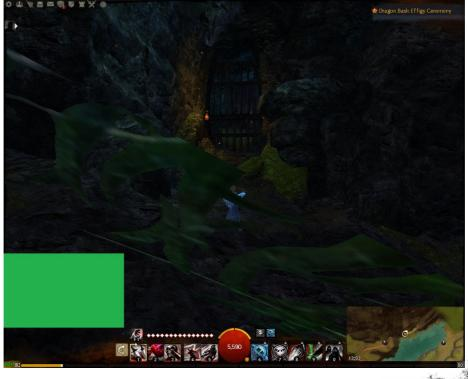






Fawcett's Bounty (includes Fawcett's Revenge)
In Hirathi Hinterlands, reached via Arca Waypoint.

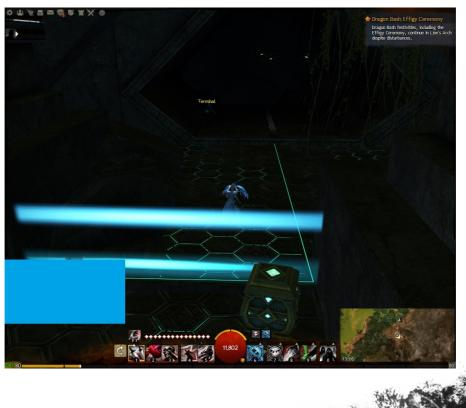




Hexfoundry Unhinged

In Sparkfly Fens, reached via Darkweather Waypoint.

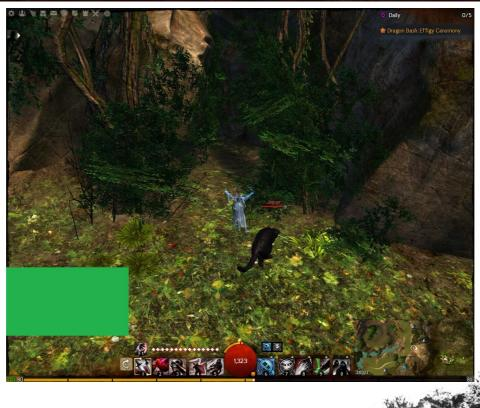




Goemm's Lab

In Metrica Provice, reached via Cuatl Waypoint.





Conundrum Cubed

In Mount Maelstrom, reached via Govoran Waypoint.





Grendich Gamble

In Diessa Plateau, reached via Blasted Moors Waypoint.





A Thiet's Guide to GUILDWARS ypoint.

Griffonrook Run

In Lornar's Pass, reached via Guutra's Homestead Waypoint.





King Jalis's Refuge

In Snowden Drifts, reached via Reaver's Waypoint.





Loreclaw Expanse

In Plains of Ashford, reached via Loreclaw Expanse Waypoint.

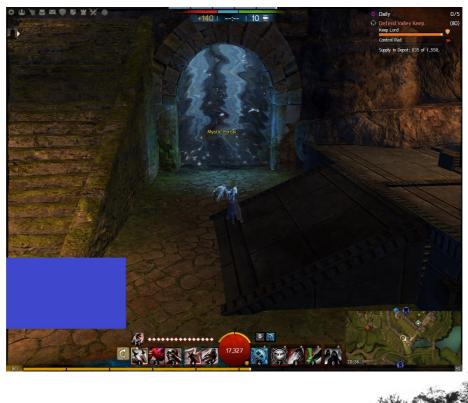




Obsidian Sanctum

In Eternal Battlegrounds, reached via Valley Waypoint.

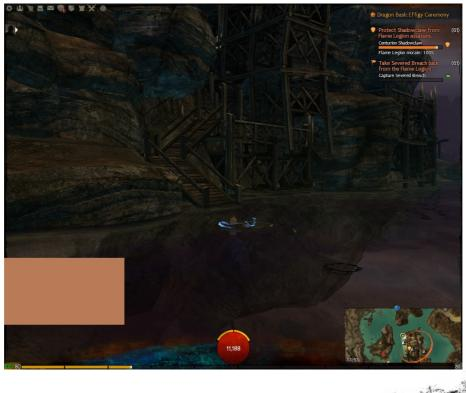




Pig Iron Quarry

In Fireheart Rise, reached via Pig Iron Waypoint.

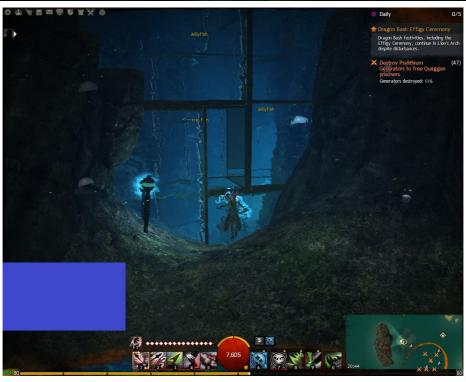




Professor Portmatt's Lab

In Bloodtide Coast, reached via Sorrowful Waypoint.

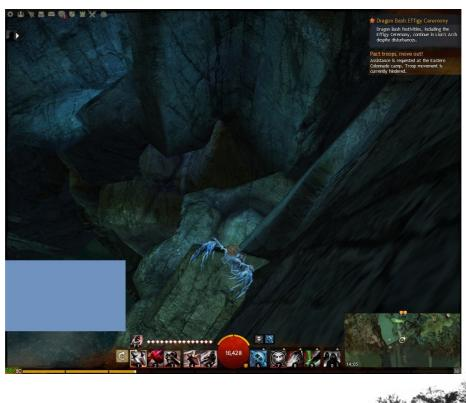




Scavenger's Chasm

In Malchor's Leap, reached via Valley of Lyss Waypoint.





Only Zuhl

A Thief's Guide to GUILDWARS

In Timberline Falls, reached via Foundation 86 Waypoint.





A Thief's Guide to GUILDWARS as Waypoint.

Shaman's Rookery


In Wayfarer Foothills, reached via Zelchor Hot Springs Waypoint.

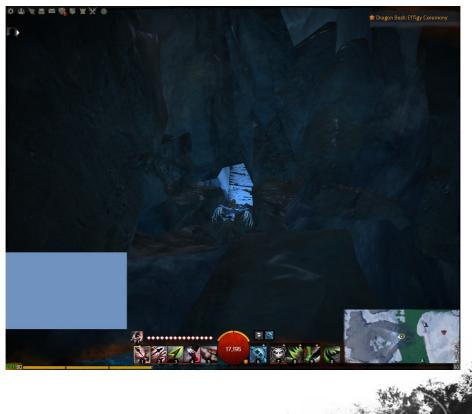




Shattered Ice Ruins

In Frostgorge Sound, reached via Ice Floe Waypoint.

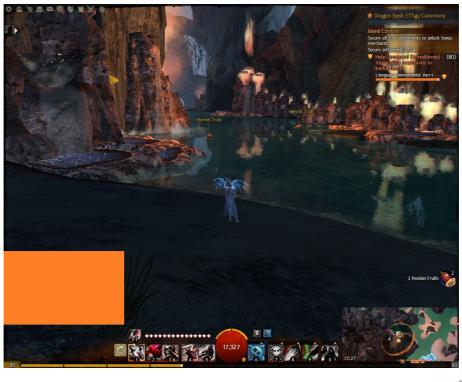




Skipping Stones

In Southsun Cove, reached via Lion Point Waypoint.





Spekk's Laboratory

In Caledon Forest, reached via Gleaner's Cove Waypoint.

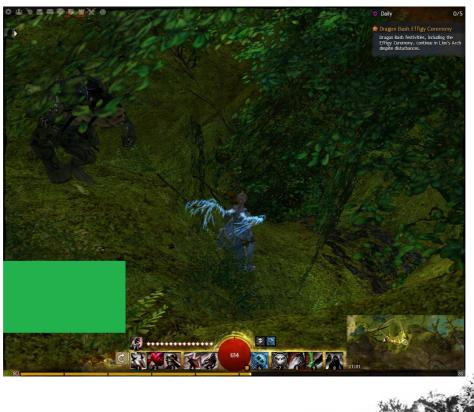




Spelunker's Delve

In Caledon Forest, reached via Sleive's Waypoint.





A Thief's Guide to GUILDWARS
Waypoint.

Swashbuckler's Cove

In Gendarran Fields, reached via Applenook Hamlet Waypoint.





Hidden Garden

In Mount Maelstrom, reached via Ashen Waypoint*.

*There are three other entrances, this is just the one that I chose. For the others please see $\frac{http://dulfy.net/2012/10/23/gw2-hidden-garden-mount-maelstrom-jumping-puzzle-guide/}{}$





Coddler's Cove

In Timberline Falls, reached via Okarinoo Waypoint.





Under New Management

In Southsun Cove, reached via Pearl Islet Waypoint.





Vizier's Tower

A Thief's Guide to GUILDWARS

In Straits of Devastation, reached via Lone Post Waypoint.





Not So Secret

A Thief's Guide to GUILDWARS

In Gendarran Fields, reached via Broadhollow Waypoint



